



Conquer Triggers and Cues



The first step was changing my 'all-you-can-eat' mindset. I had to eliminate my love affair with food."

– Joseph, lost 150 pounds

How do I conquer triggers and cues?

Triggers are things in your life that you tend to react to in a certain way—without even thinking about it. They can be internal (something that happens inside a person—like a physical sensation or thought). They can also be external (something that happens outside of a person—like sights, smells, times of day, or contact with people or places). The things that you feel or see may trigger unhealthy eating or physical inactivity. When you respond to a trigger in the same way, over and over again, you build a habit. Often, these habits lead to overeating, a sedentary lifestyle, and weight gain over time.

Remember, it takes time to break an old habit or build a new one!

There are several ways you can change your problem triggers and habits:

- 1. Avoid the trigger or keep it out of sight.
- 2. Change how you respond to a trigger.
- 3. Add new cues that help you make healthier choices.

Each of these strategies will help you build new, healthier habits to replace unhealthy habits.

In This Module You Will:

- 1. Learn how to identify your cues and triggers.
- 2. Identify ways of managing your environment.
- 3. Demonstrate ways to change cues and habits by breaking the chain.

Progress Check-In



I met my previous healthy eating goal I met my previous physical activity goal

My weight today is _____ pounds.

Reflect on how well you met your goals from the last module.

What successes did you have?

What challenges did you encounter?

What helped you address those challenges?

Even the Smallest Changes Can Make a Big Difference

What benefits did you notice from your weight-loss efforts this past week?

\bigcirc	Better sleep	\bigcirc	More energy	\bigcirc	Fewer prescription medications
\bigcirc	Better check-up		Less joint pain	\bigcirc	Better blood pressure control
\bigcirc	Improved memory		Better mood	\bigcirc	Better blood sugar control
\bigcirc	Clothes fit better		Improved cooking	\bigcirc	Other:
\bigcirc	Stress relief		Greater confidence		
\bigcirc	More endurance	\bigcirc	More organized		******

Recognizing Triggers

The things that you feel or see, like hunger, the sight and smell of food, thoughts and feelings (see also Module 6), or other people's comments or actions, all may serve as triggers for unhealthy eating.

Everyone deals with problem triggers and cues throughout the day. Here are some common examples.

At the dining table	In the kitchen	At or on the way to work
 Serving dishes on the table Large dinner plates Other people eating large portions 	 Ready-to-eat foods (ice cream, cheese, cookies, chips) Leftovers 	 Bakery on the way to work High-fat, high-calorie goods readily available (in your desk, public areas, or vending machines)

To be physically active, you'll have to deal with triggers that can work against you. Here are some common examples.

When commuting or traveling	In the home	At work
 Long periods of sedentary time Changes to your routine Shoes or clothes that are not appropriate for movement or activity 	 Watching TV Sitting at the computer Playing video games 	 Sitting at a computer for long hours Long conference calls or meetings where you forget to stand up or move Everything you need is within arm's reach

www.move.va.gov

What Are My Triggers?

Think about what triggers your unhealthy eating and inactivity. Do certain foods or situations trigger your cravings? Do certain locations or activities trigger you to be inactive? Becoming aware of your eating and activity patterns can help you better manage your weight. Write down the things in your life that have triggered unhealthy behavior in the past.

What has triggered unhealthy grocery shopping habits?

What has triggered unhealthy eating habits?

What has triggered you to sit still instead of being active?

Hannah's How-To Fight the Temptation

"Sometimes, we all need a little help dealing with temptation. Try these steps the next time you are tempted to eat in an unhealthy way.

- 1. Take 5 slow, deep breaths to relax.
- 2. Think of how resisting the impulse will benefit your health and help you meet your goals.
- 3. Quickly think of something you can do instead and do it!"

Veteran Workbook





Cravings vs. Hunger

One of the most important parts of successful weight loss is knowing why you eat. For example, do you only eat when you are hungry, or do you eat because you are bored? It's important to know what you are responding to when you want to eat—is it hunger or is it a craving? Hunger is a healthy, natural cue that will signal when it is time to eat. Practice pausing to think about your craving before giving in to it. You may decide it isn't worth the calories.

Are these questions true or false for you?

т	F	1. Even after a large meal, I still want dessert.
т	F	2. I often have a gnawing feeling in my stomach.
т	F	3. When someone mentions a food I love, I want to eat.
т	F	4. I feel light headed after not eating for hours.
т	F	5. When I drive by a certain restaurant, I want to eat.
т	F	6. There is a time every day when I feel hungry.

Numbers 1, 3, and 5 are likely psychological cravings. Numbers 2 and 4 are physical hunger. Number 6 could be either.

It's important to distinguish cravings from hunger. Real hunger comes on slowly, not all of a sudden. Pay attention to your body and learn your signs of true hunger. Eat 5-6 small, healthy, balanced meals to help you manage your hunger and be less likely to overeat at the next meal. Eat slowly and taste what you eat. Eat filling, high-fiber foods such as vegetables, cereals, whole grain breads, or fruit.

- Cravings often don't last that long—you might find they pass if you wait a few minutes.
- Cravings tend to be more emotional than physical.
- Once you know your urge to eat is a craving, there are things you can do to manage it.



www.move.va.gov

Conquering Cravings

You can identify cravings by paying careful attention to when you want to eat. Consider these questions when you fill out your *Food and Activity Log* to determine whether you are eating because of hunger or a craving.

- Did something other than physical hunger urge you to eat?
- Did someone offer you food?
- Did something make you think about food?
- Did you see something that made you want to eat?
- Did you smell something that made you want to eat?

If you are having a craving there are two ways to address it: *distraction* and *confrontation*.

Distraction

Distraction helps you ignore the craving. When you know you are craving food, do something else. Think about something pleasant or do something to take your attention away from the urge to eat. The craving will soon pass, usually within 10 minutes. If you have many cravings throughout the day, *confronting* the craving may be a better strategy.

Confrontation

Confrontation involves facing the craving. For example, suppose you want to raid the refrigerator for ice cream. You could pretend that the craving is another person trying to convince you to eat. Argue with this person and say why you will not give in to your craving, "<u>I just ate dinner and plan to have popcorn in a few hours. I don't need ice cream right now, it's just a craving.</u>" Think about who is in control: you or the craving?

Which approach is more appealing to you, distraction or confrontation? Describe how you will use this method the next time you have a craving.

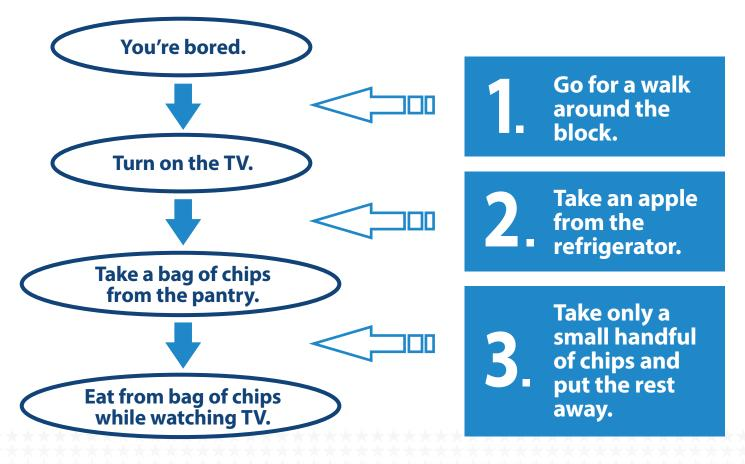


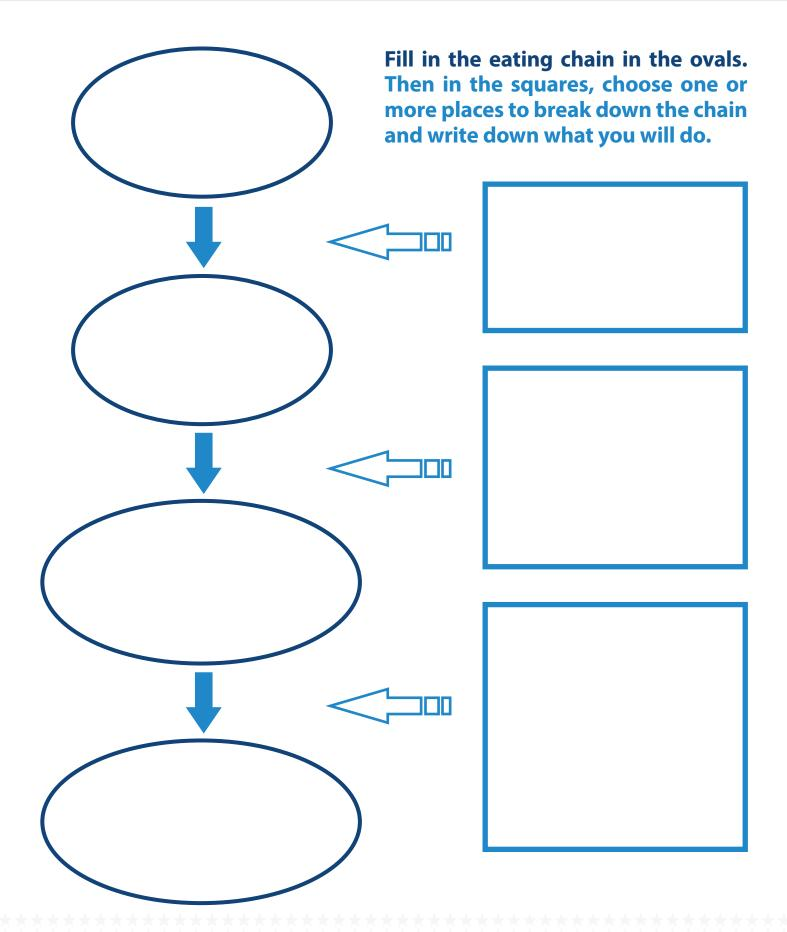
Healthy Ways of Responding to Triggers and Cues

To lead a healthy lifestyle, you'll need to learn to manage triggers that can work against you. There are several ways you can change your problem triggers and habits:

Strategy	Example
1. Avoid the trigger or keep it out of sight.	Limit the amount of ice cream, cookies, or chips in your house to avoid eating these during cravings. Or limit the amount of time you watch TV.
2. Add a new cue that helps you lead a healthier life.	Leave your sneakers by the front door to remind you to go for a walk.
3. Build new, healthier habits to replace problem habits.	Keep low-fat, low-calorie foods, like fruits and veggies, on hand and ready to eat for a quick snack.

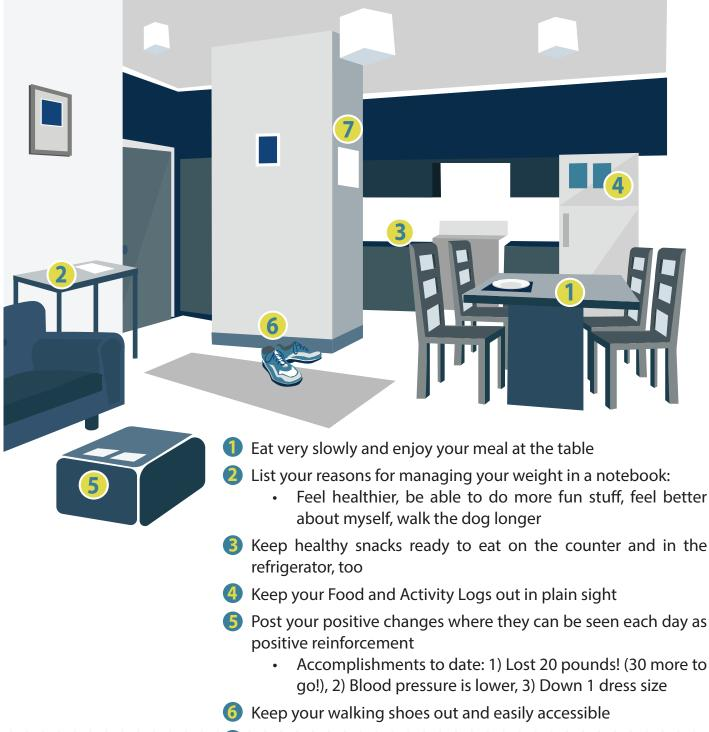
To apply these strategies, let's practice breaking the chain of events that may trigger unhealthy behaviors. View the example chain and three potential ways to break the chain. Then fill in the blank chain on the next page with a problem-eating cue/habit for you (ovals). Write down what you will do to break the chain in the rectangles.





Managing Your Environment

Your environment can impact your ability to change unhealthy habits and create new healthy habits. Set yourself up for success by managing your environment at home and at work. Create an environment that will work *for* you, not against you. Post reminders about healthy behaviors where you will notice them - on the refrigerator, on the table, in your car, on the mirror, anywhere!



Post your weight chart as inspiration to make healthy choices

Planning for Successful Social Encounters

Sometimes certain people or social events can trigger unhealthy behaviors. It may be helpful to plan ahead for these kinds of situations so you know how you will respond or break the chain of events.

Write down a healthy response to each of the following triggers using these three strategies:

- 1. Avoid the trigger or keep it out of sight.
- 2. Change how you respond to the trigger.
- 3. Add a new cue that helps you lead a healthier life.

Social Triggers	How I Would Break the Chain	
Shopping Triggers		
<i>"When we go to the movies, we always get a big bucket of popcorn and soda to share."</i>		
"My family gets pizza every Friday night."		
<i>"I keep cookies/candy on hand for when my grandkids visit."</i>		

Eating Triggers	
"My friends and I always have wings, beer, and chips while we watch the game."	
<i>"After church, my women's group has coffee and donuts."</i>	
<i>"When I go to holiday parties, birthday parties, or family gatherings I can always get sweets or my favorite comfort foods."</i>	

Triggers for being less active		
<i>"My friends and I sit together in the cafeteria every day during lunch."</i>		
<i>"When dinner is over, we all like to watch TV."</i>		
"When the weather is bad, we get stuck inside."		

Busting Triggers

It can be challenging to cope with unhealthy eating and inactivity triggers. Here are some common triggers and ways to cope with them. Which of these triggers have you encountered before? How might you solve them? People who can recognize and anticipate their triggers and are ready to respond with a solution are more successful at maintaining change.

Triggers	Trigger Buster
Shopping Trigger	
This treat is on sale/I have a coupon for it.	 Find ways to save money on healthy items instead. Don't clip coupons for unhealthy items.
It looks tempting.	 Stay away from the tempting parts of the store, such as the candy, chip or ice cream aisles. Buy a very small amount. For instance, get a single ice cream bar instead of a whole container of ice cream. Buy a healthier version. But take a close look at the Nutrition Facts. Don't rely on the word "healthy" alone. Keep in mind that the store's goal is to get you to buy things.
lt's for my spouse/kids/ grandkids.	Show your love in healthier ways. It will be better for you—and for them.
Write Your Own.	



Triggers	Trigger Buster
Eating Trigger	
l'm hungry.	 Eat something healthy. Stop when you feel full. Use a small plate.
l like to nibble on something while I watch TV.	 Avoid eating out of large containers and bags. Get yourself a single serving—and that's all. Knit, ride a stationary bike, use resistance bands, or lift weights instead. Chew sugar-free gum instead. Or nibble on non-starchy veggies, like celery. Eat only at the kitchen/dining room table.
l feel sad/ anxious/ stressed/mad.	 Ease your feelings in healthy ways. For instance, talk with a friend. Practice relaxation.
I feel bored.	 Do something healthy: go for a walk, mow the lawn. Learn something new to occupy your mind. Read a good book.
l feel lonely.	 Contact your friends or family. Meet people: take a class, join a team or club, or volunteer. Think about adopting a pet.
l don't want to waste food.	 Cook smaller amounts. Store the leftovers in the fridge or freezer or give them away. Remind yourself that your health is more important than a few bites of food.

Eating Trigger	
This looks or smells tempting.	 Keep a supply of healthy items that you like. Make sure they are visible and ready to eat. For instance, keep cut-up veggies in your fridge and a bowl of fruit on your table. Don't keep unhealthy items at home, or keep them out of site. Drink a glass of water or chew sugar-free gum. Avoid vending machines or "free" food in the office. Keep healthy snacks on hand at work.
I have happy memories of eating this.	 Change it to make it healthier. Have a very small serving or share it with someone. Make new memories of eating healthy dishes.
l always get this at the drive- thru after work.	 Take another route so you don't pass the drive-thru. Don't eat in your car. Order something healthy instead.
Write Your Own.	



Teresa's Tips

¹¹ Self-esteem is how you think and feel about yourself. Better self-esteem may make it easier for you to manage your weight. To improve your self-esteem, set achievable, realistic, short-term goals. Reward yourself for meeting your goals. Make a list of the positive things about yourself. Be assertive and express yourself. Instead of dwelling on your weaknesses, focus on your strengths. Be confident you will meet your goals. Imagine yourself in the future—healthier, more fit, and proud of your accomplishments."

Triggers	Trigger Buster
Triggers of Sitting	Still
l'm tired.	 Get more sleep at night. Take a short nap. Remind yourself that being active can be energizing.
My joints/feet hurt.	 Find activities that are easy on your body, like swimming or yoga. Focus on what you can do. You may not be able to run but you may be able to walk. Talk with your health care provider about managing your pain. Space out activities so you don't overdo it. Practice relaxation and stretching.
l feel sad/ anxious/ stressed/mad.	Ease your feelings in healthy ways. For instance, take a brisk walk.
l always lie on the couch and watch TV after dinner.	 Ride a stationary bike, use resistance bands, or light weights while you watch TV. Be active during ads. Go for a walk after dinner instead.
Write Your Own.	

Goal-Setting Check-Out

As you make your healthy eating and physical activity goals for this week, consider the following.

- 1. Remove one problem food trigger
 - a. What problem food trigger will I remove?
 - b. What will I need to do to make sure I remove it?
 - c. What challenges might I have? What will I do to solve them?
- 2. Add one positive cue for being more active
 - a. What activity cue will I add?
 - b. What will I need to do to make sure I add it?
 - c. What problems might I have? What will I do to solve them?

Goals for Next Week

Set one new healthy eating and physical activity goal to work on over the next week. Remember to make it SMART (see Module 1).

Healthy Eating:

I will _____



Physical Activity:

I will

If you had trouble meeting your goals from last week, what will you do differently this week?

Module Summary

Recognizing Cues and Triggers

The things you feel or see may trigger unhealthy eating or inactivity. The things people say or do around you can also trigger unhealthy behavior. It is important to recognize the cues and triggers that may work against you when trying to manage your weight. If you stick with the program it works. All you need is the motivation."

- Stephen, lost 80 pounds

Hunger vs. Cravings

It is important to recognize cravings versus hunger. When you want to eat, think about whether you are hungry or experiencing a craving. There are two ways to deal with cravings: **distraction** helps you ignore the craving and **confrontation** helps you face the craving.

Managing Cues and Triggers

There are three strategies to manage cues and triggers.

- 1. Avoid the trigger or keep it out of sight.
- 2. Change how you respond to the trigger.
- 3. Add a new cue that helps you lead a healthier life.

When you are faced with unhealthy eating or inactivity triggers, remember to "break the chain." Ask yourself how you can interrupt this pattern of unhealthy behavior. Remember that it takes a long time to build a habit and a long time to break a habit. Setting your environment (home, office) up for success can help you replace unhealthy habits with healthier ones (for example, leaving your tennis shoes by the door for walks).

Module To-Do:

- 1. Set two new weekly SMART goals in your Module Check-Out.
- 2. Record in your *Food and Activity Log* every day.
- 3. Consider how you will manage or remove unhealthy eating triggers and how you can add cues to your environment for physical activity.
- 4. Review Module 11 in preparation for your next meeting.